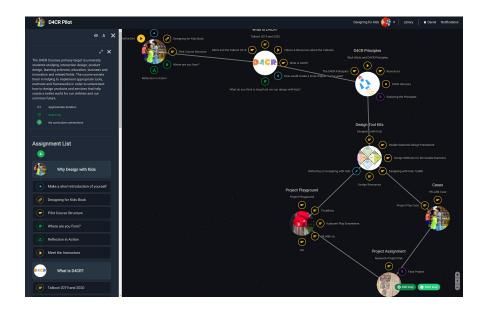


# **LOOPS Education Platform**



#### WHAT IS IT?

- Loops is a visual learning app used by thousands of educators and leaders. Today it's available for Web, iPhone and iPad.
- Loops lets you use, modify and create inspiring learning journeys called "learning loops".
- Loops enables everyone who wishes to teach or share knowledge, to create their own material that can be used and updated infinitely.
- <u>https://www.loopseducation.com/en/app</u>





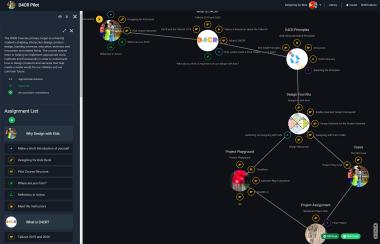
### **Quick Background about the Online Course**

- Started at after Talkoot 1 and took off at Talkoot 2
- A course created for designers (studying and practicing) to give a foundation for perspectives on Children's Rights
- An introduction to D4CR principles , a set of methods / tools with focus on analysis / evaluation
- Case based examples and Project Playground
- Three on the floor inspired by the "Inside the Actors Studio" TV show
- Moved from a MOOC concept to a Blended Learning that is remixable.



#### **Discussions and Demo**





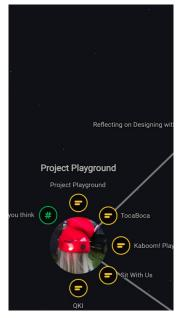


### **How LOOPS works**

🕹 Loops		Designing for Kids 🛛 😻 🔻	🇌 D4CR Pilot		Designing for Kids 🤯 🔻   Library   🌢 Daniel Notifications
	Hi Daniel!		<sub>⊭</sub> ≉ •II A 🗙		
			Why Design with Kids	Why Design with Kids     Main a shell relocated or granef	
	Start Page My Loops My Student Overview		What makes design different when you design things with kids		
			In this hub  Make a short introduction of	Hereichen in Acteon	The DLEE Brooder.
	My workshop and my own library	New loop 📀	yourself     Josigning for Kids Book		ggrwith lide? Exploring the Principles
	All My Originals Collaborative Loops Remixed Copied Collections	Q Find	Pilot Course Structure		
			(#) Where are you from?		Designifical Kts Creating net top C
	Remix of Learn to loop	Daniel Spikol	A Reflection in Action		Devide Durrend Design Planewok      Torign Methods for the Double Durrend
	D4CR for students	Daniel Spikol	Meet the Instructors		Reflecting or Designing with Cold.
	D4CR Pilot	Daniel Spikol	More hubs 		Point Reyards The Transmission The Company of the
	Remix of Crash course for teachers	Tutor1 Loops Daniel Spikol			00 Project Assignment
	Collection D4CR Home				
					C Edit loop C Start loop



## **Details**

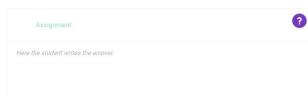


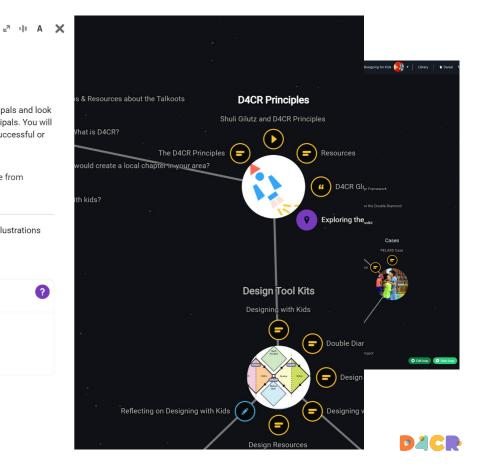
#### Exploring the Principles

Before we go on to the Design Tool kits, let's explore several principals and look for cases that highlight good or challenging examples of the principals. You will need to find 2 cases for 2 principles that illustrate a case that is successful or how you would improve a product, service, or experience.

For the case you can use your own work or find a suitable example from product, service, application, experience, etc...

Please write a 400 to 800 word essay or make a 3-5 minute film. Illustrations are welcome





#### **Insights On Use Cases**

- We learned that there is a lot of excitement and are many different audiences for this outside of the College/University student
- It will be used as a tool to communicate the importance of DFCR to different stakeholders and bring them on board
- Lack of examples of principles from the field. Our case study library is a place where we can gather these
- The remixing and customization of the content expands the use



### **Insights Features**

- The toolkit with methods from different disciplines is very useful! Consider online tools to expand
- People liked how we highlight the different fields involved in DRCR and how to set-up collaborations in the case studies.
- Making it clear that this is not a standard and to point people to resource lists



# THANKS...

- Reach out to us join our weekly meetings
- Generally Monday and Friday at 9AM PST / 18:00 CET
- Contact us via SLACK or e-mail kcastella@msn.com or ds@di.ku.dk
- Stay tuned for an EMAIL from us with an invitation to discuss your role and preview the course.